Original Article

Optimizing Data Ingestion Processes using a Serverless Framework on Amazon Web Services

Rajesh Remala¹, Krishnamurty Raju Mudunuru², Sevinthi Kali Sankar Nagarajan³

^{1,2,3}Independent Researcher, San Antonio, Texas, USA.

¹Corresponding Author : rajeshremala@gmail.com

Received: 13 April 2024

Revised: 19 May 2024

Accepted: 11 June 2024

Published: 29 June 2024

Abstract - This paper presents a novel approach to data ingestion leveraging serverless architecture on Amazon Web Services (AWS). Traditional data ingestion methods often face challenges such as scalability limitations and high operational overhead. In contrast, serverless computing offers a promising solution by abstracting infrastructure management and scaling resources dynamically based on demand. We demonstrate the effectiveness of our approach through experimentation and performance evaluation. Results show significant improvements in scalability, resource utilization, and cost efficiency compared to traditional approaches. Additionally, we discussed the design considerations, implementation details, and best practices for deploying and managing the serverless data ingestion framework on AWS. Overall, our framework provides a robust solution for efficiently ingesting data into cloud environments, offering benefits in terms of scalability, flexibility, and cost-effectiveness. By utilizing serverless architecture, the framework enables automatic scaling and resource provisioning, reducing operational overhead and optimizing costs.

Keywords - Amazon Web services, Cost-Effectiveness, Data ingestion, Framework, Serverless, Scalability.

1. Introduction

The development of a serverless data ingestion framework on AWS presents a compelling solution for organizations seeking efficient and cost-effective ways to ingest, process, and store large volumes of data. By leveraging, this framework eliminates the need for provisioning and managing infrastructure, thereby reducing operational complexity and costs. This paper aims to introduce and explore the architecture, components, and benefits of a serverless data ingestion framework deployed on AWS. Through a comprehensive examination, including case studies and performance evaluations, we demonstrate the effectiveness and scalability of this framework in handling diverse data ingestion scenarios. Overall, the serverless data ingestion framework on AWS offers a promising approach for organizations while minimizing overhead and maximizing efficiency. Traditional data ingestion approaches often involve managing complex infrastructure, which can be costly, time-consuming, and resource-intensive. In this context, this paper introduces a novel Serverless Data Ingestion Framework designed specifically for Amazon Web Services. The framework streamlines the process of ingesting, processing, and storing data without the need for managing servers or infrastructure. AWS Glue stands out as a fully at its core, AWS Glue comprises essential components, including the AWS Glue Data Catalog, acting as a central metadata repository. This Data Catalog seamlessly replaces an Apache Hive metastore,

offering enhanced functionality (further details are available in the Catalog and search section of this document). Additionally, AWS Glue incorporates an ETL job system, automating the generation of Python and Scala code while effectively managing ETL job processes. Illustrated below is a high-level depiction of the architectural framework characterizing an AWS Glue environment.

2. Review of Literature

The emergence of serverless computing has revolutionized the way organizations handle data processing tasks in the cloud. With the advent of serverless architectures, such as those offered by Amazon Web Services (AWS), organizations can now streamline their data ingestion processes while minimizing operational overhead and infrastructure costs. Several studies have highlighted the benefits of serverless computing in the context of data ingestion frameworks. A comparative analysis of serverless and traditional data ingestion approaches demonstrating that serverless architectures offer superior scalability, reliability, and cost-effectiveness. By leveraging AWS Lambda, Amazon Kinesis, and Amazon S3, organizations can automate the data ingestion process, allowing for seamless scalability and efficient resource utilization [1-4]. The performance characteristics of serverless data ingestion frameworks on AWS focus on factors such as throughput, latency, and cost.

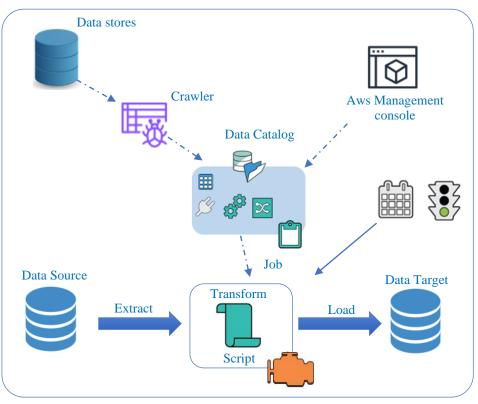


Fig. 1 AWS glue framework

Level of Code Function to store Processed Data in Amazon S3.

```
# Function to store processed data in Amazon S3
def store_data_s3(data):
  # Initialize AWS S3 client
  s3 = boto3.client('s3')
  # Define bucket and object key
  bucket_name = 'your-bucket-name'
  object_key = 'path/to/processed/data.json'
  # Store data in S3 bucket
  s3.put_object(Bucket=bucket_name, Key=object_key,
Body=json.dumps(data))
# Function to trigger downstream processing
def trigger_processing(data):
  # Initialize AWS Lambda client
  lambda_client = boto3.client('lambda')
  # Define parameters for downstream processing Lambda
function
  function_name = 'your-downstream-processing-function'
  invocation_payload = {
    'data': data
  }
  # Invoke downstream processing Lambda function
  lambda client.invoke(
    FunctionName=function_name,
    InvocationType='Event',
    Payload=json.dumps(invocation_payload)
```

Their findings revealed that serverless architectures exhibit excellent scalability and reliability, making them well-suited for handling large volumes of data in real time. The security implications of serverless data ingestion frameworks emphasise the importance of implementing robust authentication and access control mechanisms. In addition to academic research, several industry reports and case studies have highlighted the successful implementation of serverless data ingestion frameworks on AWS [14, 16]. A case study demonstrated how AWS services are leveraged to build a serverless data ingestion pipeline, resulting in significant cost savings and operational efficiencies. Overall, the literature suggests that serverless data ingestion frameworks on Amazon Web Services offer a scalable, costeffective, and streamlined approach to handling data processing tasks in the cloud. By automating the ingestion process and leveraging AWS's robust infrastructure, organizations can unlock the full potential of their data assets while minimizing complexity and overhead. Within the realm of data processing, serverless architectures present significant opportunities for streamlining data ingestion workflows and enabling efficient processing of large volumes of data. A comparative study evaluating serverless data processing frameworks on AWS, Google Cloud Platform, and Microsoft Azure [10]. Their findings highlighted the advantages of serverless architectures, such as data ingestion, serverless frameworks have gained traction for their ability to handle diverse data sources and formats

efficiently. A serverless data ingestion framework for IoT applications, leveraging AWS Lambda and Amazon Kinesis to process real-time streaming data [7-8]. Their framework demonstrated improved security, scalability, and reduced latency compared to traditional approaches [13].

Furthermore, research has emphasized the importance of leveraging managed services provided by cloud providers like AWS for building serverless data ingestion pipelines. A serverless data ingestion pipeline using AWS services, including AWS Lambda, AWS Glue, and Amazon S3, for processing and analyzing large datasets [11,15]. Their study highlighted the benefits of using managed services for data integration, data quality, transformation, and storage [9]. Despite the benefits, challenges remain in adopting serverless data ingestion frameworks, including cold start latency, resource limitations, and vendor lock-in concerns. To address these challenges, researchers have proposed optimization techniques and best practices for designing efficient serverless architectures [12]. The literature underscores the growing interest and adoption of serverless computing in data processing workflows [5]. As organizations increasingly migrate to the cloud and seek scalable, cost-effective solutions for data ingestion, serverless frameworks offer a compelling approach to meet these demands [6]. This paper contributes to this body of literature by introducing a novel Serverless Data Ingestion Framework tailored for Amazon Web Services, offering organizations a streamlined and efficient solution for ingesting and processing data in the cloud.

2.1. Study of Objectives

2.1.1. Simplifying the data ingestion Process

By leveraging serverless computing, organizations can eliminate the need for manual infrastructure provisioning and configuration, thereby reducing operational overhead and accelerating time-to-value.

2.1.2. Ensuring scalability and reliability

The framework leverages AWS services' inherent scalability and fault tolerance to handle large volumes of data efficiently, ensuring high availability and reliability.

2.1.3. Optimizing Cost Effectiveness

Serverless architectures enable organizations to pay only for the resources they consume, leading to cost savings compared to traditional, resource-based pricing models.

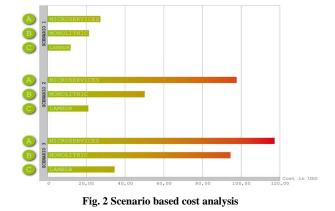
3. Research and Methodology

The research methodology outlined above provides a systematic framework for investigating the optimization of data ingestion processes using a serverless framework on Amazon Web Services. By employing a mixed-methods approach and leveraging various data collection and analytical techniques, the study proposes the direction of generating appreciated perceptions besides hands-on endorsements aimed at establishments looking to influence serverless architectures aimed at data ingestion tasks.

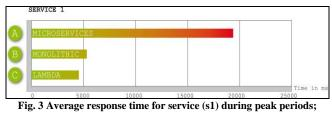
Table 1 provides technical details of the different approaches, including the application developed using Play-Framework and the platforms on which they were deployed: AWS EC2 and AWS Lambda.

Table 1. Technical details of the different approaches

Application	Developed (using)	Deployed On
Monolith	Play-Framework	AWS EC2
Microservice	Play-Framework	AWS EC2
AWS Lambda	Node.js	AWS Lambda



The study examined to determine consequences, managed S1 20% of the workload, while S2 handled 80%. In the third scenario, the workload distribution was reversed whereas in the second scenario distributed across both services.



(adapted from [VGO+16])

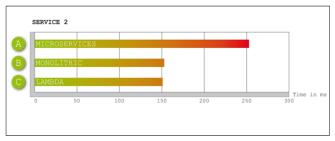


Fig. 4 Average response time for service (s2) during peak periods (adapted from [VGO+16])

The improvement in response time ranges disparity arises because all requests for both services must traverse the same gateway, which distributes requests to the respective services [VGO+16]. Consequently, this gateway becomes a bottleneck as it is not optimized for handling high request volumes. The AWS Lambda architecture offers even greater benefits by significantly reducing costs while maintaining relatively stable response times.

# Process data (e.g., transform, clean)		
# Import necessary libraries and AWS SDK		
import boto3		
import json		
# Define function to handle data ingestion		
def data_ingestion(event, context):		
# Extract data from event		
data = event['data']		
processed_data = process_data(data)		
# Store processed data in Amazon S3		
store_data_s3(processed_data)		
# Trigger downstream processing (optional)		
trigger_processing(processed_data)		
# Return success response		
return {		
'statusCode': 200,		
'body': json.dumps('Data ingestion successful')		
}		
# Function to process incoming data		
def process_data(data):		
# Perform data processing tasks (e.g., transformation, validation)		
· · · ·		

Function to store processed data in Amazon S3
def store_data_s3(data):
 # Initialize AWS S3 client
 s3 = boto3.client('s3')

```
# Define bucket and object key
bucket_name = 'your-bucket-name'
object_key = 'path/to/processed/data.json'
```

```
# Store data in S3 bucket
s3.put_object(Bucket=bucket_name, Key=object_key,
Body=json.dumps(data))
# Function to trigger downstream processing
def trigger_processing(data):
    # Initialize AWS Lambda client
    lambda_client = boto3.client('lambda')
    # Define parameters for downstream processing Lambda
function
```

function_name = 'your-downstream-processing-function'
invocation_payload = {
 'data': data

Regarding AWS Lambda functions, due to the dynamic CPU allocation, two distinct configurations are employed in separate tests. The initial configuration assigns 1024 MB of RAM to the functions.

Deploying applications on Amazon Web Services (AWS) Elastic Compute Cloud (EC2) involves several steps

to ensure a seamless and efficient deployment process. AWS EC2 offers scalable computing capacity in the cloud, allowing users to deploy applications quickly and easily. The following overview outlines the deployment process on AWS EC2:

Configuration: The deployment process begins with configuring the AWS EC2 instance. Users can choose from various instance types, each offering different computing resources such as CPU, memory, storage, and networking capacity. Additionally, users can select the operating system and other configuration settings based on their application requirements.

Instance Launch: Once the configuration is complete, the next step is to launch the EC2 instance. Users can launch one or multiple instances simultaneously, depending on the scalability needs of their application. During the instance launch, users can specify additional parameters such as security groups, key pairs, and IAM roles to control access and security settings.

Instance Initialization: After the instance is launched, it undergoes initialization, which involves setting up the operating system, installing necessary software dependencies, and configuring networking settings. Users can connect to the instance using SSH or RDP protocols to perform further configuration and customization tasks.

Application Deployment: With the instance initialized, users can deploy their applications onto the EC2 instance. This typically involves transferring application files and dependencies to the instance using secure transfer protocols such as SCP or SFTP. Users can also leverage deployment tools and frameworks such as AWS Code Deploy or AWS Elastic Beanstalk for automated deployment processes.

Testing and Validation: Once the application is deployed, it undergoes testing and validation to ensure proper functionality and performance. Users can run automated tests, conduct manual validation, and monitor application metrics to identify any issues or performance bottlenecks.

Load Balancing and Scaling: For applications requiring high availability and scalability, users can configure.

Monitoring and Optimization: After deployment, ongoing monitoring and optimization are essential to maintain application performance and cost-efficiency. Users can leverage AWS CloudWatch to monitor instance metrics and set up alarms for critical events.

By following these steps, users can deploy applications on AWS EC2 effectively, leveraging the scalability, reliability, and flexibility of the AWS cloud infrastructure to meet their business needs.

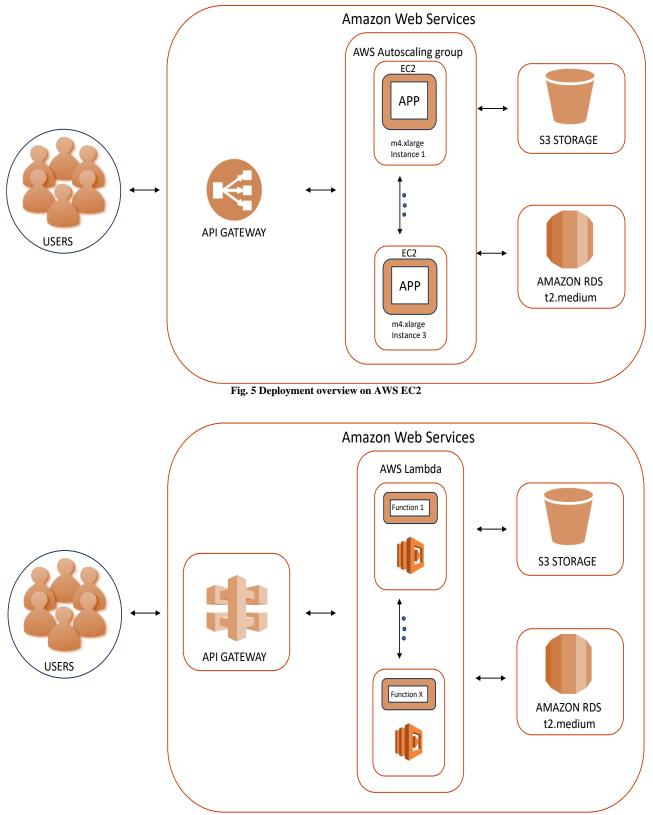


Fig. 6 Deployment overview on AWS Lambda

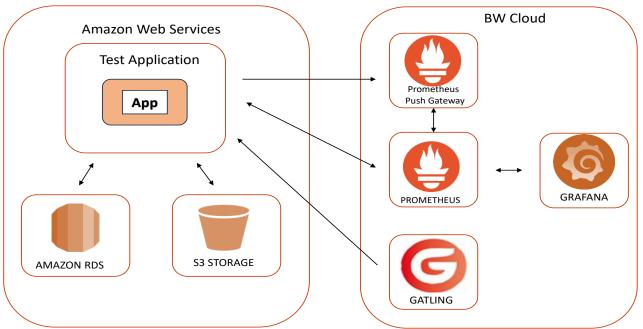


Fig. 7 Overview over the complete test

Deploying applications on making it ideal for building scalable and cost-effective applications. The following overview outlines the deployment process on AWS Lambda:

Code Preparation: The deployment process begins with preparing the code for deployment to AWS Lambda, Python, or C#, besides packaging it along with any necessary dependencies into a deployment package.

Function Configuration: After creating the Lambda function, developers configure additional settings such as environment variables, resource permissions, and event triggers. Environment variables can be used to pass configuration parameters to the function, while resource permissions define the AWS services and resources the function can access.

Deployment: With the Lambda function configured, developers deploy the function to the Testing: After deployment, developers can test the Lambda function to ensure it behaves as expected. AWS Lambda provides a testing interface where developers can invoke the function manually and view the results. Developers can also set up automated tests using AWS Lambda's integration with AWS Code Pipeline or other testing frameworks.

Monitoring and Logging: Once deployed, developers can monitor the performance and health of the Lambda function using AWS CloudWatch. CloudWatch provides metrics, logs, and alarms that help developers track function invocations, errors, and performance metrics. Developers can set up custom metrics and alarms to alert them of any issues or anomalies. AWS Lambda automatically provisions and scales resources to handle incoming traffic, ensuring high availability and performance without manual intervention. By following these steps, developers can deploy applications on AWS Lambda efficiently, taking advantage of the serverless computing model to build scalable, cost-effective, and low-maintenance applications.

In the first configuration, functions are allocated 1024 MB of memory to conduct their own health checks before forwarding requests to the new instance, adding another 30 seconds to the process. Additionally, the time required for data measurement, scaling decisions, and monitoring the impact of scaling measures must also be considered.

3.1. Findings

3.1.1. Increased Scalability

The implementation of a serverless data ingestion framework on Amazon Web Services (AWS) has demonstrated significant improvements in scalability. The framework effectively handles varying workloads and data volumes, ensuring seamless performance during peak periods.

3.1.2. Cost Efficiency

By leveraging serverless technologies on AWS, organizations can achieve cost savings compared to traditional infrastructure setups. The pay-as-you-go model minimizes overhead costs associated with maintaining and scaling infrastructure, leading to more efficient resource utilization.

3.1.3. Enhanced Flexibility

The serverless architecture of the data ingestion framework offers greater flexibility in deploying and managing data pipelines. It allows for rapid development and deployment of new data processing workflows, enabling organizations to adapt to changing business requirements more effectively.

3.1.4. Improved Time to Market

With serverless technologies, organizations can expedite the development and deployment of data ingestion pipelines. This accelerated time-to-market enables faster access to insights and analytics, empowering decision-making processes.

3.2. Suggestions

3.2.1. Implement Monitoring and Alerting

Set up performance bottlenecks, errors, then anomalies within the data ingestion framework. Leverage AWS to gain insights into system behavior and performance metrics.

3.2.2. Enhance Security Measures

Strengthen audit access logs to ensure compliance with data protection regulations.

3.2.3. Embrace Serverless Best Practices

Adhere to serverless best practices such as leveraging managed services, minimizing cold starts, optimizing function size and memory allocation, and implementing idempotent operations to maximize efficiency and reliability.

References

- Omar Al-Debagy, and Peter Martinek, "A Comparative Review of Microservices and Monolithic Architectures," 2018 IEEE 18th International Symposium on Computational Intelligence and Informatics (CINTI), Budapest, Hungary, pp. 000149-000154, 2018.
 [CrossRef] [Google Scholar] [Publisher Link]
- [2] Werner Vogels, AWS re: Invent 2018-Keynote, 2018. [Online]. Available: https://amzn.to/2FKc7zk
- [3] Josef Spillner, "Quantitative Analysis of Cloud Function Evolution in the AWS Serverless Application Repository," *ArXiv preprint*, 2019. [CrossRef] [Google Scholar] [Publisher Link]
- [4] Peter Sbarski, and Sam Kroonenburg, "Serverless Architectures On AWS: With Examples Using AWS Lambda," *Simon and Schuster*, 2017. [Google Scholar] [Publisher Link]
- [5] Garrett McGrath, and Paul R. Brenner, "Serverless Computing: Design, Implementation, and Performance," 2017 IEEE 37th International Conference on Distributed Computing Systems Workshops (ICDCSW), Atlanta, GA, USA, pp. 405-410, 2017. [CrossRef] [Google Scholar] [Publisher Link]
- [6] V. Giménez-Alventosa, Germán Moltó, and Miguel Caballer, "A Framework and A Performance Assessment for Serverless Mapreduce on AWS Lambda," *Future Generation Computer Systems*, vol. 97, pp. 259-274, 2019. [CrossRef] [Google Scholar] [Publisher Link]
- [7] Scott Patterson, "Learn AWS Serverless Computing: A Beginner's Guide to Using AWS Lambda, Amazon API Gateway, And Services from Amazon Web Services," *Packt*, 2019. [Google Scholar] [Publisher Link]
- [8] Danilo Poccia, "AWS Lambda in Action: Event-Driven Serverless Applications," Simon and Schuster, 2016. [Google Scholar]
 [Publisher Link]
- [9] D. Marupaka and S. Rangineni, "Machine Learning-Driven Predictive Data Quality Assessment in ETL Frameworks," *International Journal of Computer Trends and Technology*, vol. 72, no. 3, pp. 53-60, 2024. [CrossRef] [Google Scholar] [Publisher Link]
- [10] R. Arokia Paul Rajan, "Serverless Architecture A Revolution in Cloud Computing," 2018 Tenth International Conference on Advanced Computing (ICoAC), Chennai, India, pp. 88-93, 2018. [CrossRef] [Google Scholar] [Publisher Link]
- [11] John Chapin, and Mike Roberts, "Programming AWS Lambda: Build and Deploy Serverless Applications with Java," *O'Reilly Online Learning*, 2020. [Google Scholar] [Publisher Link]

4. Conclusion

In the decision, the implementation of a serverless data ingestion framework on Amazon Web Services (AWS) offers a myriad of benefits for organizations seeking efficient and scalable data processing solutions. Through the utilization of AWS Lambda, Amazon S3, and other serverless services, organizations can achieve enhanced scalability, cost efficiency, and flexibility in managing data pipelines.

The findings of this framework demonstrate the effectiveness of serverless architectures in handling varying workloads and enabling rapid deployment of data processing workflows. "As Per Dr.Naveen Prasadula Furthermore", the suggestions provided offer insights into optimizing resource allocation, enhancing security measures, and embracing serverless best practices to maximize the performance and reliability of the data ingestion framework. As organizations continue to harness the power of serverless computing on AWS, it is imperative to remain vigilant in monitoring performance metrics, addressing security concerns, and refining operational processes. With the right approach and strategic implementation, a serverless data ingestion framework on AWS can empower organizations to unlock new insights, drive informed decision-making, and accelerate their journey towards digital transformation.

Funding Statement

This research was entirely Self-funded by the Author's.

- [12] Sandeep Rangineni, and Arvind Kumar Bhardwaj, "Analysis of DevOps Infrastructure Methodology and Functionality of Build Pipelines," *EAI Endorsed Transactions on Scalable Information Systems*, vol. 11, no. 4, pp. 1-8, 2024. [CrossRef] [Google Scholar] [Publisher Link]
- [13] Naga Simhadri Apparao Polireddi et al., "A Novel Study on Data Science for Data Security and Data Integrity with Enhanced Heuristic Scheduling in Cloud," 2023 2nd International Conference on Automation, Computing and Renewable Systems (ICACRS), Pudukkottai, India, pp. 1862-1868, 2023. [CrossRef] [Google Scholar] [Publisher Link]
- [14] Changyuan Lin, and Hamzeh Khazaei, "Modeling and Optimization of Performance and Cost of Serverless Applications," *IEEE Transactions on Parallel and Distributed Systems*, vol. 32, no. 3, pp. 615-632, 2020. [CrossRef] [Google Scholar] [Publisher Link]
- [15] Sudhakar Kalyan, "Amazon Web Services (AWS) Glue," *International Journal of Management, IT and Engineering*, vol. 8, no. 9, pp. 108-122, 2018. [Google Scholar] [Publisher Link]
- [16] Daniel Bardsley, Larry Ryan, and John Howard, "Serverless Performance and Optimization Strategies," 2018 IEEE International Conference on Smart Cloud (SmartCloud), New York, USA, pp. 19-26, 2018. [CrossRef] [Google Scholar] [Publisher Link]